Introduction to BGP

AfNOG 2011 AR-E Workshop

Border Gateway Protocol

- A Routing Protocol used to exchange routing information between different networks
 - Exterior gateway protocol
- Described in RFC4271
 - RFC4276 gives an implementation report on BGP
 - RFC4277 describes operational experiences using BGP
- The Autonomous System is the cornerstone of BGP
 - It is used to uniquely identify networks with a common routing policy

BGP

- Path Vector Protocol
- Incremental Updates
- Many options for policy enforcement
- Classless Inter Domain Routing (CIDR)
- Widely used for Internet backbone
- Autonomous systems

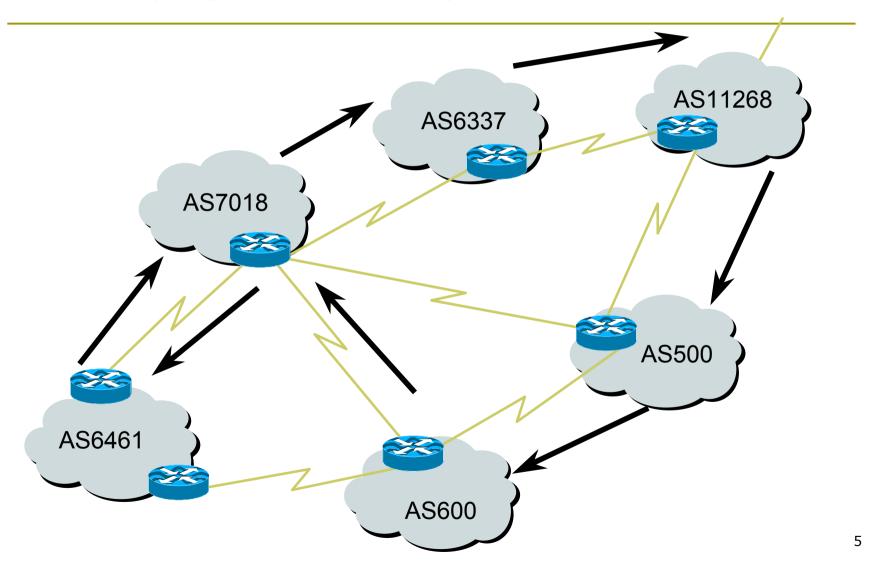
Path Vector Protocol

- BGP is classified as a path vector routing protocol (see RFC 1322)
 - A path vector protocol defines a route as a pairing between a destination and the attributes of the path to that destination.

12.6.126.0/24 207.126.96.43 1021 0 6461 7018 6337 11268 i



Path Vector Protocol



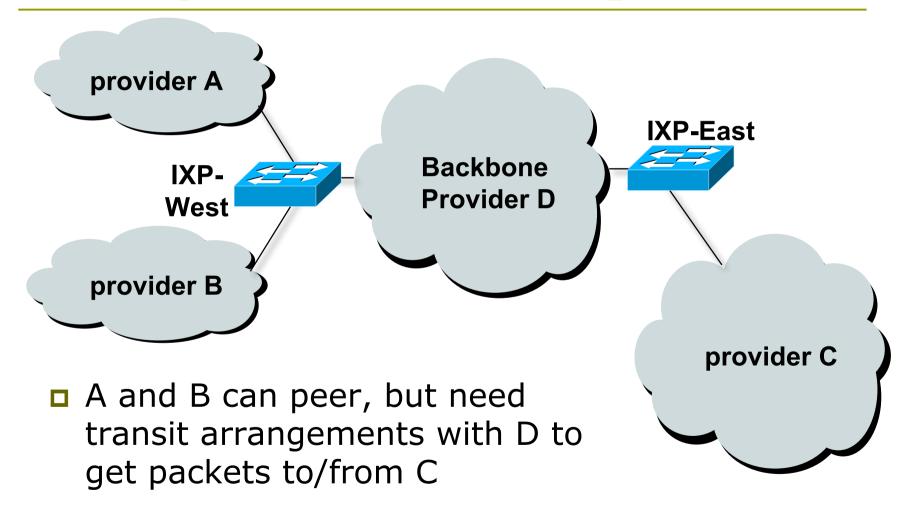
Definitions

- Transit carrying traffic across a network, usually for a fee
- Peering exchanging routing information and traffic
- Default where to send traffic when there is no explicit match in the routing table

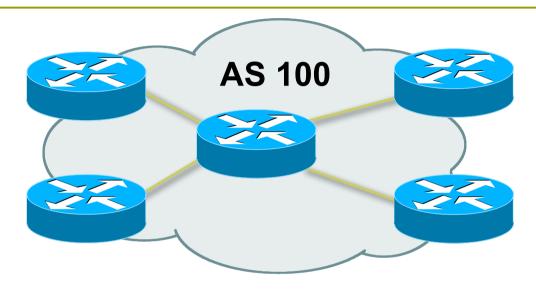
Default Free Zone

The default free zone is made up of Internet routers which have explicit routing information about the rest of the Internet, and therefore do not need to use a default route.

Peering and Transit example



Autonomous System (AS)



- Collection of networks with same routing policy
- Single routing protocol
- Usually under single ownership, trust and administrative control
- Identified by a unique 32-bit integer (ASN)

Autonomous System Number (ASN)

Two ranges

0-65535 (original 16-bit range)

65536-4294967295 (32-bit range - RFC4893)

Usage:

0 and 65535 (reserved)

■ 1-64495 (public Internet)

64496-64511 (documentation - RFC5398)

64512-65534 (private use only)

23456 (represent 32-bit range in 16-bit

world)

65536-65551 (documentation - RFC5398)

65552-4294967295 (public Internet)

32-bit range representation specified in RFC5396

Defines "asplain" (traditional format) as standard notatiΩn

Autonomous System Number (ASN)

- ASNs are distributed by the Regional Internet Registries
 - They are also available from upstream ISPs who are members of one of the RIRs
- Current 16-bit ASN allocations up to 58367 have been made to the RIRs
 - Around 37500 are visible on the Internet
- Each RIR has also received a block of 32-bit ASNs
 - Out of 1400 assignments, around 1100 are visible on the Internet
- See www.iana.org/assignments/asnumbers

Configuring BGP in Cisco IOS

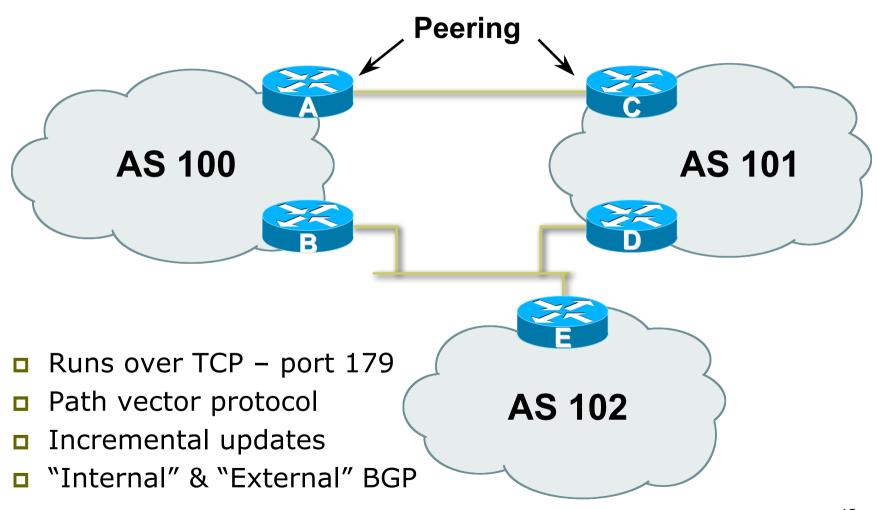
- This command enables BGP in Cisco IOS: router bgp 100
- For ASNs > 65535, the AS number can be entered in either plain notation, or in dot notation:

```
router bgp 131076
or
router bgp 2.4
```

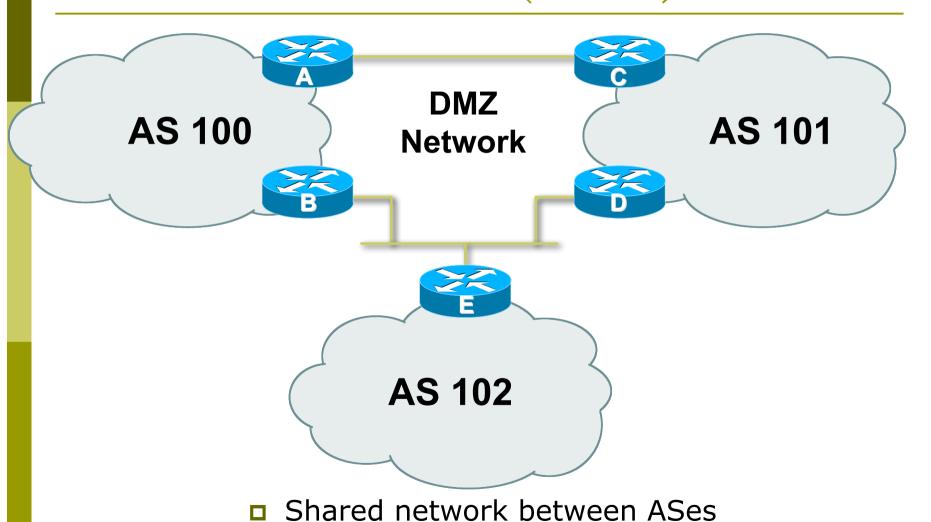
- IOS will display ASNs in plain notation by default
 - Dot notation is optional:

```
router bgp 2.4 bgp asnotation dot
```

BGP Basics



Demarcation Zone (DMZ)



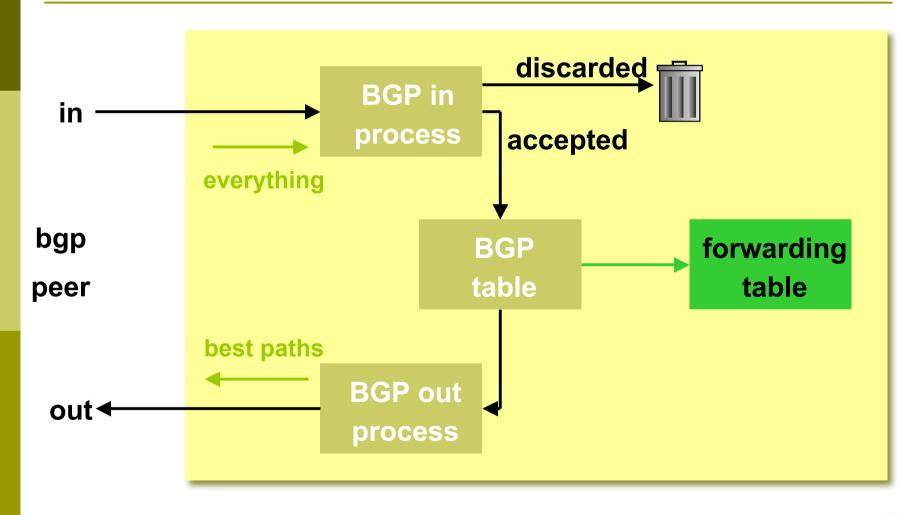
BGP General Operation

- Learns multiple paths via internal and external BGP speakers
- Picks the best path and installs in the forwarding table
- Best path is sent to external BGP neighbours
- Policies are applied by influencing the best path selection

Constructing the Forwarding Table

- BGP "in" process
 - receives path information from peers
 - results of BGP path selection placed in the BGP table
 - "best path" flagged
- BGP "out" process
 - announces "best path" information to peers
- Best paths installed in forwarding table if:
 - prefix and prefix length are unique
 - lowest "protocol distance"

Constructing the Forwarding Table

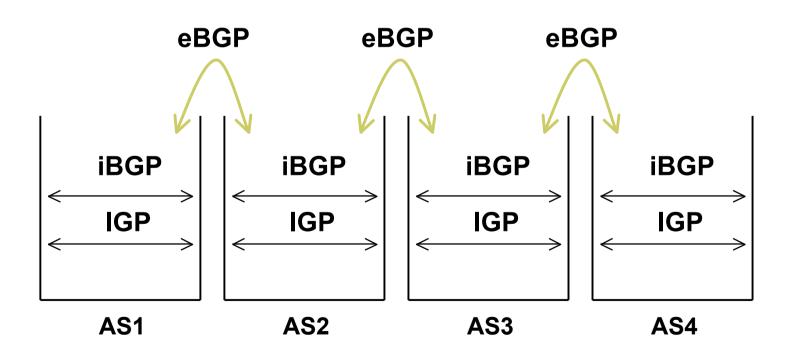


eBGP & iBGP

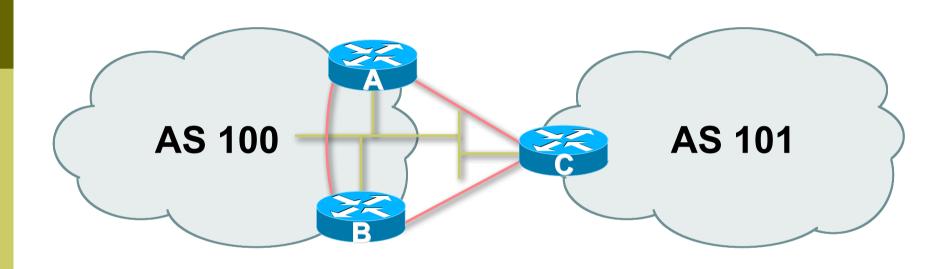
- BGP used internally (iBGP) and externally (eBGP)
- iBGP used to carry
 - Some/all Internet prefixes across ISP backbone
 - ISP's customer prefixes
- eBGP used to
 - Exchange prefixes with other ASes
 - Implement routing policy

BGP/IGP model used in ISP networks

Model representation

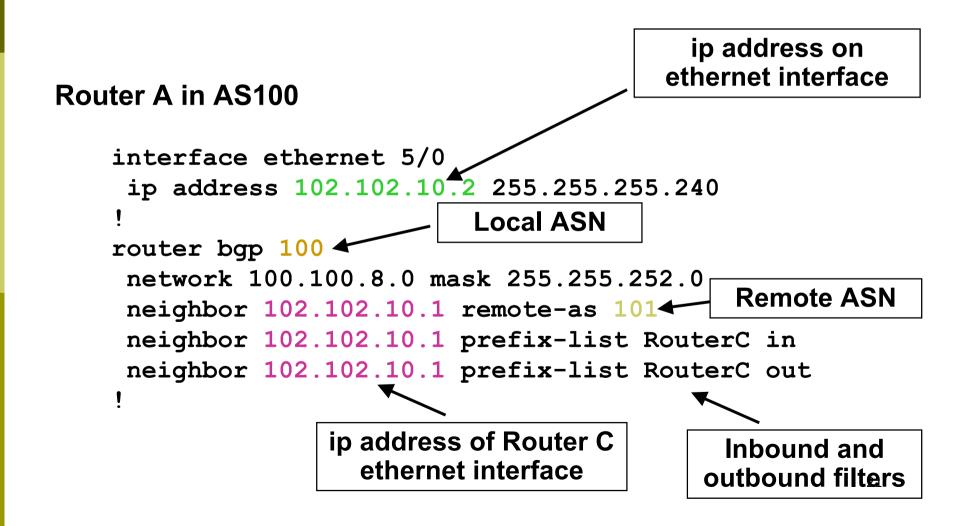


External BGP Peering (eBGP)

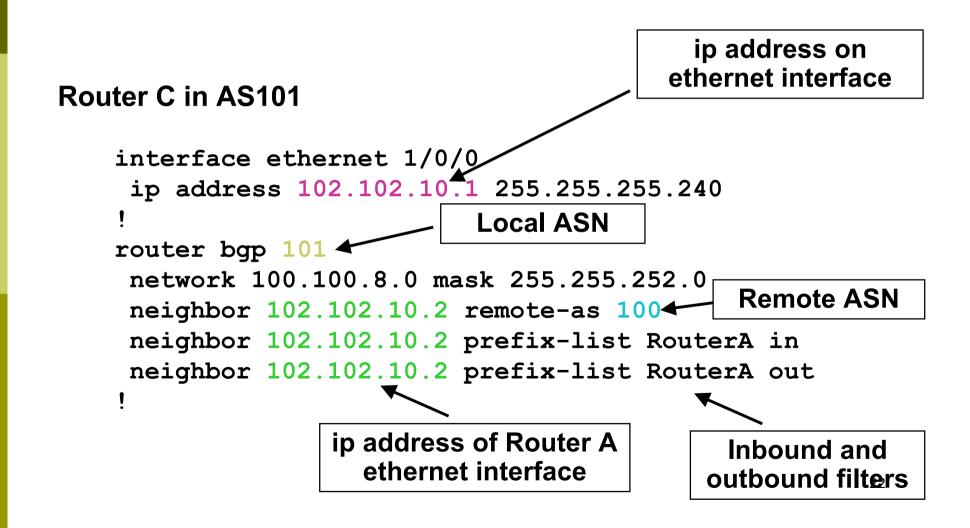


- Between BGP speakers in different AS
- Should be directly connected
- Never run an IGP between eBGP peers

Configuring External BGP



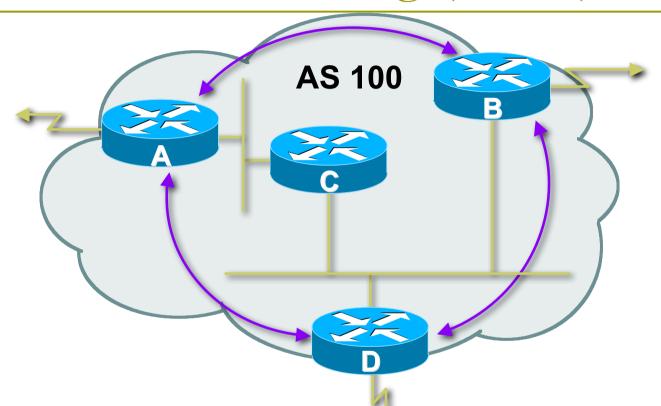
Configuring External BGP



Internal BGP (iBGP)

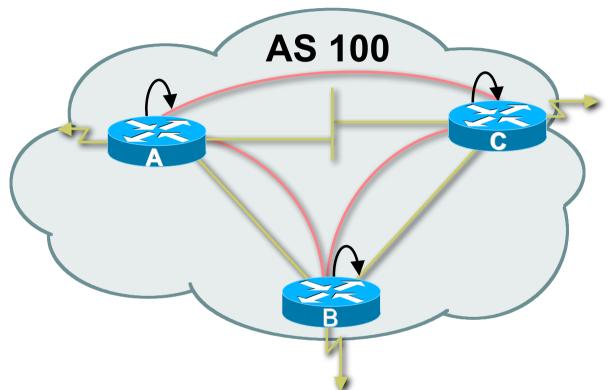
- BGP peer within the same AS
- Not required to be directly connected
 - IGP takes care of inter-BGP speaker connectivity
- iBGP speakers must be fully meshed:
 - They originate connected networks
 - They pass on prefixes learned from outside the ASN
 - They do not pass on prefixes learned from other iBGP speakers

Internal BGP Peering (iBGP)



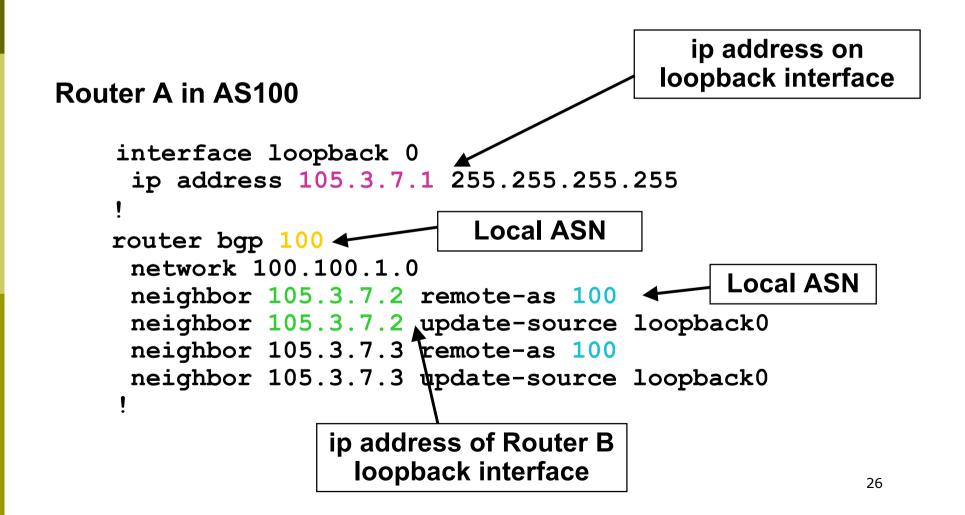
- Topology independent
- Each iBGP speaker must peer with every other iBGP speaker in the AS

Peering to Loopback Interfaces

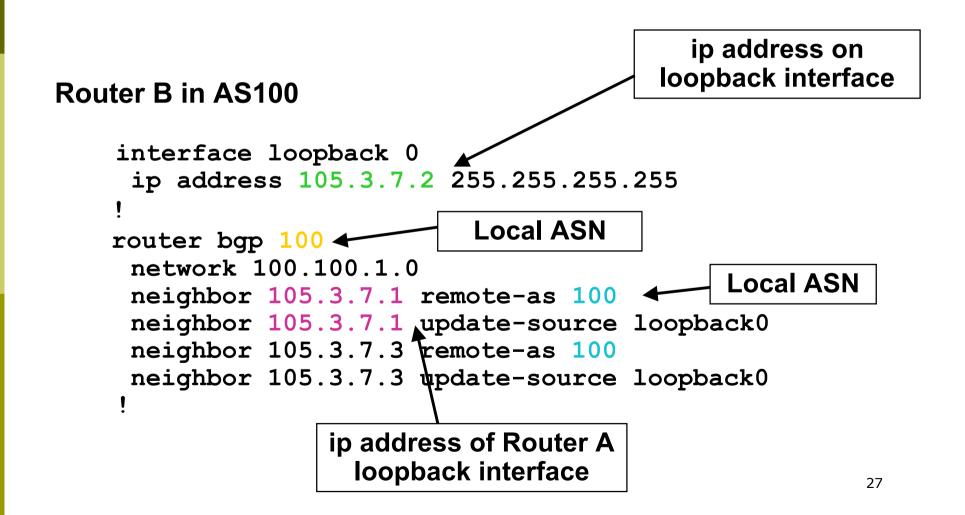


- Peer with loop-back interface
 - Loop-back interface does not go down ever!
- Do not want iBGP session to depend on state of a single interface or the physical topology
 25

Configuring Internal BGP



Configuring Internal BGP



Inserting prefixes into BGP

- Two ways to insert prefixes into BGP
 - redistribute static
 - network command

Inserting prefixes into BGP – redistribute static

- Configuration Example:
 - router bgp 100
 - redistribute static
 - ip route 102.10.32.0 255.255.254.0 serial0
- Static route must exist before redistribute command will work
- Forces origin to be "incomplete"
- Care required!

Inserting prefixes into BGP – redistribute static

Care required with redistribute!

- redistribute <routing-protocol> means everything in the <routing-protocol> will be transferred into the current routing protocol
- Will not scale if uncontrolled
- Best avoided if at all possible
- redistribute normally used with "routemaps" and under tight administrative control

Inserting prefixes into BGP – network command

Configuration Example

```
router bgp 100
network 102.10.32.0 mask 255.255.254.0
ip route 102.10.32.0 255.255.254.0 serial0
```

- A matching route must exist in the routing table before the network is announced
- Forces origin to be "IGP"

Configuring Aggregation

- Three ways to configure route aggregation
 - redistribute static
 - aggregate-address
 - network command

Configuring Aggregation

Configuration Example:

```
router bgp 100
redistribute static
ip route 102.10.0.0 255.255.0.0 null0 250
```

- static route to "null0" is called a pull up route
 - packets only sent here if there is no more specific match in the routing table
 - distance of 250 ensures this is last resort static
 - care required see previously!

Configuring Aggregation – Network Command

Configuration Example

```
router bgp 100
network 102.10.0.0 mask 255.255.0.0
ip route 102.10.0.0 255.255.0.0 null0 250
```

- A matching route must exist in the routing table before the network is announced
- Easiest and best way of generating an aggregate

Configuring Aggregation – aggregate-address command

Configuration Example:

```
router bgp 100
network 102.10.32.0 mask 255.255.252.0
aggregate-address 102.10.0.0 255.255.0.0 [summary-only]
```

- Requires more specific prefix in BGP table before aggregate is announced
- summary-only keyword
 - Optional keyword which ensures that only the summary is announced if a more specific prefix exists in the routing table

Summary BGP neighbour status

```
Router6>sh ip bgp sum
BGP router identifier 10.0.15.246, local AS number 10
BGP table version is 16, main routing table version 16
7 network entries using 819 bytes of memory
14 path entries using 728 bytes of memory
2/1 BGP path/bestpath attribute entries using 248 bytes of memory
0 BGP route-map cache entries using 0 bytes of memory
0 BGP filter-list cache entries using 0 bytes of memory
BGP using 1795 total bytes of memory
BGP activity 7/0 prefixes, 14/0 paths, scan interval 60 secs
```

	BGP Version		•	Updates sent and received		ates	36		
• • •				↑		\	\ †		
10.0.15.243	4	10	9	8	16	0	0	00:04:49	2
10.0.15.242	4	10	6	5	16	0	0	00:01:43	3 2
10.0.15.241	4	10	9	8	16	0	0	00:04:47	2
Neighbor	V	AS	MsgRcvd Msg	gSent 1	blVer	InQ	OutQ	Up/Down	State/PfxRcd

Summary BGP Table

*>i10.0.1.192/26 10.0.15.248

```
Router6>sh ip bqp
BGP table version is 30, local router ID is 10.0.15.246
Status codes: s suppressed, d damped, h history, * valid, > best, i -
  internal,
            r RIB-failure, S Stale
Origin codes: i - IGP, e - EGP, ? - incomplete
  Network
                 Next Hop
                                   Metric LocPrf Weight Path
*>i10.0.0.0/26
                 10.0.15.241
                                        0
                                             100
                                                 0 i
*>i10.0.0.64/26
                                            100 0 i
                 10.0.15.242
*>i10.0.0.128/26 10.0.15.243
                                            100 0 i
*>i10.0.0.192/26 10.0.15.244
                                            100 0 i
                                        0
*>i10.0.1.0/26 10.0.15.245
                                            100 0 i
*> 10.0.1.64/26 0.0.0.0
                                                 32768 i
*>i10.0.1.128/26 10.0.15.247
                                        0
                                             100
                                                0 i
```

37

100 0 i

Summary

- BGP4 path vector protocol
- □ iBGP versus eBGP
- stable iBGP peer with loopbacks
- announcing prefixes & aggregates

Introduction to BGP

AfNOG 2011 AR-E Workshop