

# Network Management & Monitoring

# Introduction to SNMP



101000111010011011010110101

101101011000110101000

1110101101011000110101000

### Overview

- What is SNMP?
- Polling and querying
- OIDs and MIBs
- Traps
- SNMPv3 (Optional)

### What is SNMP?

### SNMP – Simple Network Management Protocol

- Industry standard, hundreds of tools exist to exploit it
- Present on any decent network equipment

### Query/response based: **GET / SET**

Monitoring generally uses GET

### Object Identifiers (OIDs)

Keys to identify each piece of data

### Concept of MIB (Management Information Base)

Defines a collection of OIDs

### What is SNMP?

### Typical queries

- Bytes In/Out on an interface, errors
- CPU load
- Uptime
- Temperature or other vendor specific OIDs

### For hosts (servers or workstations)

- Disk space
- Installed software
- Running processes

— ...

Windows and UNIX have SNMP agents

### What is SNMP?

UDP protocol, port 161

Different versions

- -V1 (1988) RFC1155, RFC1156, RFC1157
  - Original specification
- -v2-RFC1901 ... RFC1908 + RFC2578
  - Extends v1, new data types, better retrieval methods (GETBULK)
  - Used is version v2c (simple security model)
- -v3 RFC3411 ... RFC3418 (w/security)

Typically we use SNMPv2 (v2c)

### **SNMP** roles

### Terminology:

- Manager (the monitoring station)
- –Agent (running on the equipment/server)

### How does it work?

### **Basic commands**

- GET (manager -> agent)
  - Query for a value
- GET-NEXT (manager -> agent)
  - Get next value (e.g. list of values for a table)
- GET-RESPONSE (agent -> manager)
  - Response to GET/SET, or error
- - Set a value, or perform action
- -TRAP (agent -> manager)
  - Spontaneous notification from equipment (line down, temperature above threshold, ...)

### **OIDs and MIBs**

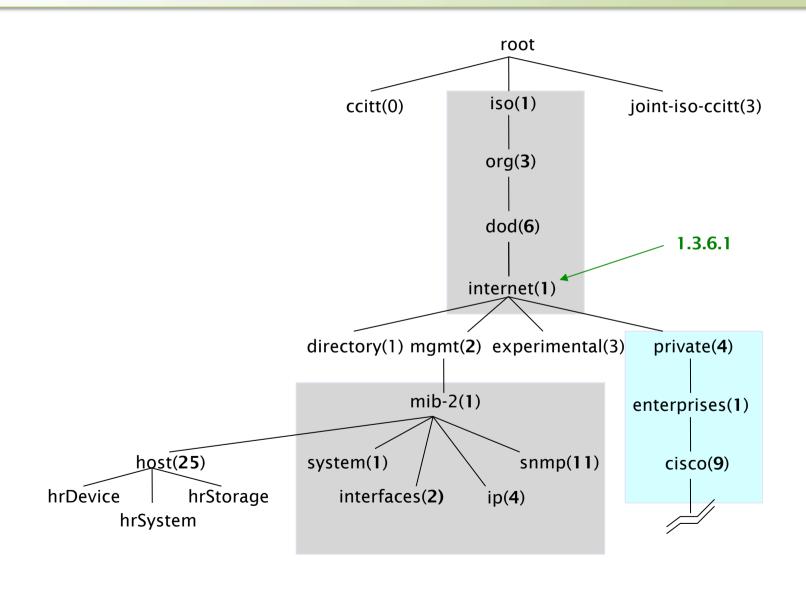
### **OID**: Object Identifier

- A unique key to select a particular item of data in the device
- The same piece of information is always found at the same OID. That's simple!
- An OID is a variable-length string of numbers, e.g.
   1.3.6.1.2.1.1.3
- Allocated hierarchically in a tree to ensure uniqueness (similar to DNS)

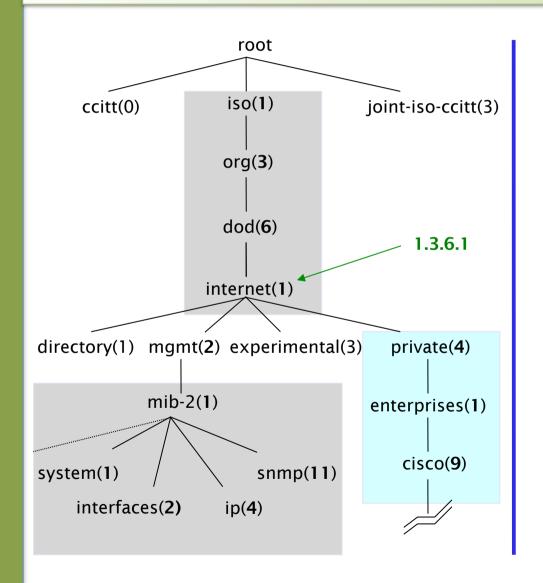
### MIB: Management Information Base

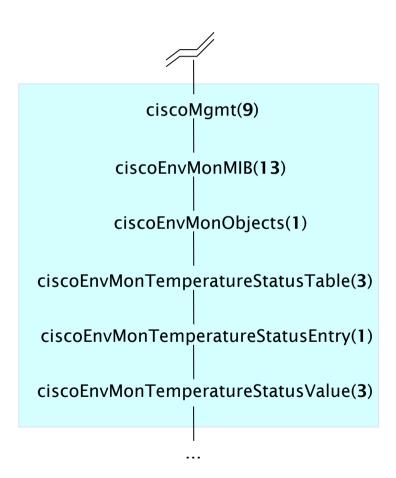
- A collection of related OIDs
- A mapping of numeric OIDs to human-readable names

## The MIB Tree



## The MIB Tree





### If Email Addresses were OIDs

### user@nsrc.org

would have been something like:

user@nsrc.enterprises.private.internet.dod.org.iso

user@99999.1.4.1.6.3.1

except that we write the top-most part at the left:

1.3.6.1.4.1.99999.117.115.101.114

Don't worry about the deeply branched tree. What matters is that OIDs are unique.

Ensures vendors don't have conflicting OIDs

The numeric OID is what gets sent on the wire

### The Internet MIB

• directory (1) OSI directory

• mgmt(2) RFC standard objects \*

• experimental(3) Internet experiments

• private (4) Vendor-specific \*

• **security** (5) Security

• snmpV2(6) SNMP internal

\* Really only two branches of any interest:

1.3.6.1.2.1 = Standard MIBs

1.3.6.1.4.1 = Vendor-specific (proprietary) MIBs

### **OIDs and MIBs**

- Read from left to right
- OID components separated by '.'

```
-1.3.6.1.4.1.9. ...
```

Each OID corresponds to a label

```
-.1.3.6.1.2.1.1.5 => sysName
```

The complete path:

```
- .iso.org.dod.internet.mgmt.mib-2.system.sysName
```

- How do we convert from OIDs to Labels (and vice versa?)
  - Use of MIBs files!

### **MIB** files

- MIB files define the objects that can be queried, including:
  - Object name
  - Object description
  - Data type (integer, text, list)
- MIB files are structured text, using ASN.1
- Standard MIBs include:
  - -MIB-II (RFC1213) a group of sub-MIBs
  - -HOST-RESOURCES-MIB (RFC2790)

### **MIBs - SAMPLE**

#### sysUpTime OBJECT-TYPE

This defines the object called sysupTime.

#### SYNTAX TimeTicks

This object is of the type TimeTicks. Object types are specified in the SMI we mentioned a moment ago.

#### ACCESS read-only

This object can only be read via SNMP (i.e., get-request); it cannot be changed (i.e., set-request).

#### STATUS mandatory

This object must be implemented in any SNMP agent.

#### **DESCRIPTION**

A description of the object

#### ::= { system 3 }

The sysupTime object is the third branch off of the system object group tree.

### MIB files - 2

MIB files also make it possible to interpret a returned value from an agent

-For example, the status for a fan could be 1,2,3,4,5,6 - what does it mean?

### **MIBs - SAMPLE**

CiscoEnvMonState ::= TEXTUAL-CONVENTION STATUS current DESCRIPTION

"Represents the state of a device being monitored. Valid values are:

normal(1): the environment is good, such as low

temperature.

warning(2): the environment is bad, such as temperature

above normal operation range but not too

high.

critical(3): the environment is very bad, such as

temperature much higher than normal

operation limit.

shutdown(4): the environment is the worst, the system

should be shutdown immediately.

notPresent(5): the environmental monitor is not present,

such as temperature sensors do not exist.

notFunctioning(6): the environmental monitor does not

function properly, such as a temperature

sensor generates a abnormal data like

1000 C.

# **Querying SNMP agent**

### Some typical commands for querying:

- -snmpget
- -snmpwalk
- -snmpstatus
- -snmptable

### Syntax:

```
snmpXXX -c community -v1 host [oid]
snmpXXX -c community -v2c host [oid]
```

# **Querying SNMP agent**

### Let's take an example

- -snmpstatus -c NetManage -v2c 10.10.0.254
- -snmpget -c NetManage -v2c 10.10.0.254 ifNumber.0
- -snmpwalk -c NetManage -v2c 10.10.0.254 ifDescr

# **Querying SNMP agent**

### Community:

- A "security" string (password) to define whether the querying manager will have RO (read only) or RW (read write) access
- This is the simplest form of authentication in SNMP

### OID

- A value, for example, .1.3.6.1.2.1.1.5.0
- or its name equivalent: sysName.0

# Let's ask for the system's name (using the OID above)

– Why the .0? What do you notice?

# SNMP failure: no response?

The device might be offline or unreachable The device might not be running an SNMP agent

The device might be configured with a different community string

The device might be configured to refuse SNMP queries from your IP address In all of these cases you will get no response

# Coming up in our exercises...

- Using snmpwalk, snmpget
  - Config file: /etc/snmp/snmp.conf
- Running Linux SNMP agent (daemon)
  - Config file: /etc/snmp/snmpd.conf
- Loading MIBs
- Configuring SNMPv3 (optional)

### References

- Essential SNMP (O'Reilly Books) Douglas Mauro, Kevin Schmi
- Basic SNMP at Cisco
   http://www.cisco.com/warp/public/535/3.html
   http://www.cisco.com/univercd/cc/td/doc/cisintwk/ito\_doc/snmp.htm
- Wikipedia: http://en.wikipedia.org/wiki/Simple\_Network\_Management\_Protocol
- IP Monitor MIB Browser http://support.ipmonitor.com/mibs\_byoidtree.aspx
   Cisco MIB browser: http://tools.cisco.com/Support/SNMP/do/BrowseOID.do
- Open Source Java MIB Browser http://www.kill-9.org/mbrowse http://www.dwipal.com/mibbrowser.htm (Java)
- SNMP Link collection of SNMP resources http://www.snmplink.org/
- Net-SNMP Open Source SNMP tools http://net-snmp.sourceforge.net/
- Integration with Nagios http://www.cisl.ucar.edu/nets/tools/nagios/SNMPtraps.html

# **Optional Materials**

# **SNMP Version 3**

# **SNMP and Security**

- SNMP versions 1 and 2c are insecure
- SNMP version 3 created to fix this

- Components
  - Dispatcher
  - Message processing subsystem
  - Security subsystem
  - Access control subsystem

# SNMP version 3 (SNMPv3)

The most common module is based in user, or a "User-based Security Model"

- Authenticity and integrity: Keys are used for users and messages have digital signatures generated with a hash function (MD5 or SHA)
- Privacy: Messages can be encrypted with secret-key (private) algorithms (DES)
- Temporary validity: Utilizes a synchronized clock with a 150 second window with sequence checking.

# **Security Levels**

### **noAuthPriv**

No authentication, no privacy

### authNoPriv

Authentication with no privacy

### authPriv

Authentication with privacy

# Cisco SNMPv3 configuration

snmp-server view vista-ro internet included snmp-server group ReadGroup v3 auth read vista-ro snmp-server user admin ReadGroup v3 auth md5 xk122r56

Or alternatively:

snmp-server user admin ReadGroup v3 auth md5 xk122r56 priv des56 D4sd#rr56

# **Net-SNMP SNMPv3 configuration**

```
# apt-get install snmp snmpd
# net-snmp-config --create-snmpv3-user -a "xk122r56" admin
/usr/sbin/snmpd
# snmpwalk -v3 -u admin -l authNoPriv -a MD5 -A "xk122r56"
127.0.0.1
```