

# Network Monitoring and Management

Introduction to Networking
Monitoring and Management



#### Part I: Overview

#### Core concepts presented:

- What is network monitoring
- What is network management
- Getting started
- Why network management
- The big three
- Attack detection
- Documentation
- Consolidating the data
- The big picture

## **Network Monitoring**

One definition...

"Monitoring an active communications network in order to diagnose problems and gather statistics for administration and fine tuning."

**PC** Magazine

## **Network Management**

...the activities, methods, procedures, and tools that pertain to the operation, administration, maintenance, and provisioning of networked systems.

**Operation:** keeping the network (and the services that the network provides) up and running smoothly. It <u>includes monitoring the network</u> to spot problems as soon as possible, ideally before users are affected.

**Administration:** deals with keeping track of resources in the network and how they are assigned.

**Maintenance:** concerned with performing repairs and upgrades. Maintenance also involves corrective and preventive measures to make the managed network run "better".

**Provisioning:** is concerned with configuring resources in the network to support a given service.

#### **FCAPS**

Fault, Configuration, Accounting, Performance and Security (The ISO Telecommunications Management Network model and framework for network management)

Source: wikipedia

## **Network Management Details**

#### **We Monitor**

- System & Services
  - Available, reachable
- Resources
  - Expansion planning, maintain availability
- Performance
  - Round-trip-time, throughput
- Changes and configurations
  - Documentation, revision control, logging

## **Network Management Details**

#### We Keep Track Of

- Statistics
  - For purposes of accounting and metering
- Faults (Intrusion Detection)
  - Detection of issues,
  - Troubleshooting issues and tracking their history
- Ticketing systems are good at this
- Help Desks are a useful to critical component

## **Expectations**

A network in operation needs to be monitored in order to:

- Deliver projected SLAs (Service Level Agreements)
- SLAs depend on policy
  - → What does your management expect?
  - → What do your users expect?
  - → What do your customers expect?
  - → What does the rest of the Internet expect?
- What's good enough? 99.999% Uptime?
  - → There's no such thing as 100% uptime (as we'll see) →

## "Uptime" Expectations

#### What does it take to deliver 99.9 % uptime?

 $30.5 \times 24 = 762$  hours a month

 $(762 - (762 \times .999)) \times 60 = 45 \text{ minutes}$ only 45 minutes of downtime a month!

#### Need to shutdown 1 hour / week?

 $(762 - 4) / 762 \times 100 = 99.4 \%$ 

Remember to take planned maintenance into account in your calculations, and inform your users/customers if they are included/excluded in the SLA

#### **How is availability measured?**

In the core? End-to-end? From the Internet?

## **Baselining**

#### What is normal for your network?

If you've never measured or monitored your network you will need to know things like:

- Typical load on links (→ Cacti)
- Level of jitter between endpoints (→ Smokeping)
- Typical percent usage of resources
- Typical amounts of "noise":
  - Network scans
  - Dropped data
  - Reported errors or failures

## Why do all this?

#### Know when to upgrade

- Is your bandwidth usage too high?
- Where is your traffic going?
- Do you need to get a faster line, or more providers?
- Is the equipment too old?

#### Keep an audit trace of changes

- Record all changes
- Makes it easier to find cause of problems due to upgrades and configuration changes

## Keep a history of your network operations

- Using a ticket system lets you keep a history of events.
- Allows you to defend yourself and verify what happened

## Why network management?

#### **Accounting**

- Track usage of resources
- Bill customers according to usage

## Know when you have problems

- Stay ahead of your users! Makes you look good.
- Monitoring software can generate tickets and automatically notify staff of issues.

#### **Trends**

- All of this information can be used to view trends across your network.
- This is part of baselining, capacity planning and attack detection.

## The "Big Three"?

#### **Availability**

Nagios

Services, servers, routers,

switches

#### Reliability

- Smokeping Connection health, rtt, service response time, latency

#### **Performance**

Cacti

Total traffic, port usage, CPU

RAM, Disk, processes


Functional overlap exists between these programs!

#### **Attack Detection**

- Trends and automation allow you to know when you are under attack.
- The tools in use can help you to mitigate attacks:
  - Flows across network interfaces
  - Load on specific servers and/or services
  - Multiple service failures

#### **Documentation**

Maybe you've asked, "How do you keep track of it all?"...



Document, document...


#### **Documentation**

#### Basics, such as documenting your switches...

- What is each port connected to?
- Can be simple text file with one line for every port in a switch:
  - health-switch1, port 1, Room 29 Director's office
  - health-switch1, port 2, Room 43 Receptionist
  - health-switch1, port 3, Room 100 Classroom
  - health-switch1, port 4, Room 105 Professors Office
  - .....
  - health-switch1, port 25, uplink to health-backbone
- This information might be available to your network staff, help desk staff, via a wiki, software interface, etc.
- Remember to label your ports!

# **Documentation: Labeling**

Nice... 🙂





#### **Network Documentation**

More automation might be needed. An automated network documentation system is something to consider.

- You can write local scripts to do this.
- You can consider some automated documentation systems.
- You'll probably end up doing both.

## **Automated Systems**

There are quite a few automated network documentation systems. Each tends to do something different:

– IPplan: http://iptrack.sourceforge.net/

– Netdisco: http://netdisco.org/

– Netdot:

https://netdot.uoregon.edu/

- Rack Tables:

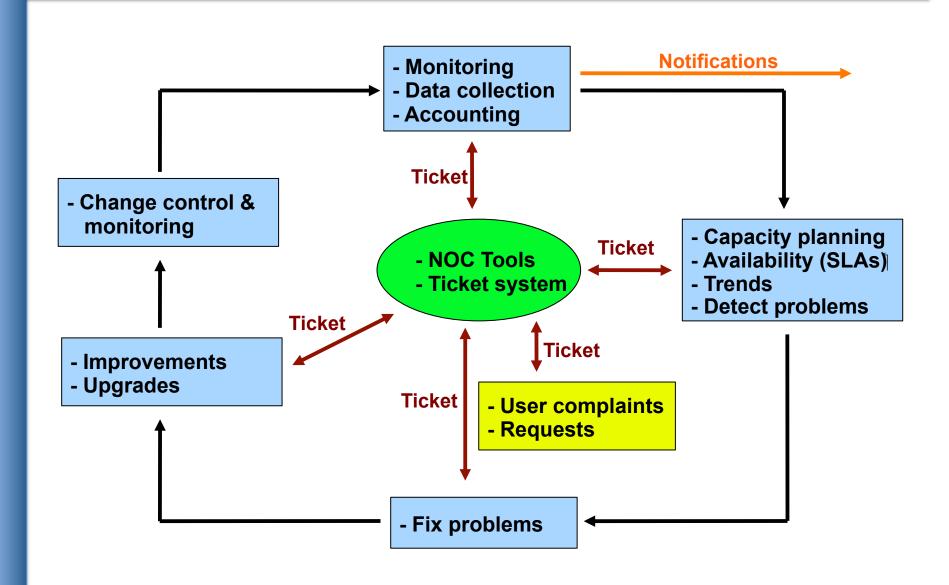
http://www.racktables.org/

## Consolidating the data

# The Network Operations Center (NOC) "Where it all happens"

- Coordination of tasks
- Status of network and services
- Fielding of network-related incidents and complaints
- Where the tools reside ("NOC server")
- Documentation including:
  - → Network diagrams
  - → database/flat file of each port on each switch
  - → Network description
  - → Much more as you'll see.

## The big picture



## A few Open Source solutions...

#### **Performance**

- Cricket
- IFPFM
- flowc
- mrtg\*
- NetFlow\*
- NfSen\*
- ntop
- perfSONAR
- pmacct
- rrdtool\*
- SmokePing\*

#### **Ticketing**

- RT\*
- Trac\*
- Redmine

#### **Change Mgmt**

- Mercurial
- Rancid\* (routers)
- CVS\*
- Subversion\*
- git\*

#### **Security/NIDS**

- Nessus
- OSSEC
- Prelude
- Samhain
- SNORT
- Untangle

#### Logging

- swatch\*
- syslog/rsyslog\*
- tenshi\*

#### **Net Management**

- Big Brother
- Big Sister
- Cacti\*
- Hyperic
- Munin
- Nagios\*
- OpenNMS\*
- Sysmon
- Zabbix

#### **Documentation**

- IPplan
- Netdisco
- Netdot\*
- Rack Table

#### **Protocols/Utilities**

SNMP\*, Perl, ping

# **Questions?**



#### **Part II: Details**

#### Some details on the core concepts:

- Network documentation continued
- Diagnostic tools
- Monitoring tools
- Performance tools
- Active and passive tools
- SNMP
- Ticket systems
- Configuration and change management

#### **Documentation Continued**

There are quite a few automated network documentation systems. Each tends to do something different:

– IPplan:

http://iptrack.sourceforge.net/

– Netdisco:

http://netdisco.org/

– Netdot:

https://netdot.uoregon.edu/



#### From the IPplan web page:

"IPplan is a free (GPL), web based, multilingual, TCP IP address management (IPAM) software and tracking tool written in php 4, simplifying the administration of your IP address space. IPplan goes beyond TCPIP address management including DNS administration, configuration file management, circuit management (customizable via templates) and storing of hardware information (customizable via templates)."

#### Lots of screenshots:

http://iptrack.sourceforge.net/doku.php?id=screenshots

## **Netdisco:**



- Project launched 2003. Version 1.0 released October 2009.
- Some popular uses of Netdisco:
  - Locate a machine on the network by MAC or IP and show the switch port it lives at.
  - Turn Off a switch port while leaving an audit trail.
     Admins log why a port was shut down.
  - Inventory your network hardware by model, vendor, switch-card, firmware and operating system.
  - Report on IP address and switch port usage: historical and current.
  - Pretty pictures of your network.

Netdot: {net.} NETwork DOcumentation Tool

## Includes functionality of IPplan and Netdisco and more. Core functionality includes:

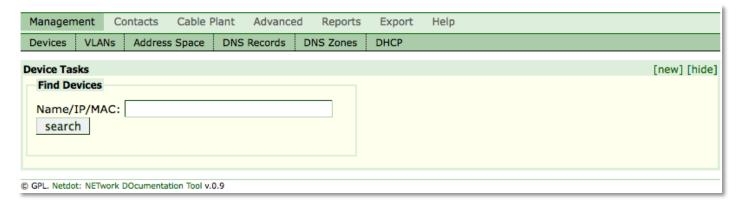
- Device discovery via SNMP
- Layer2 topology discovery and graphs, using:
  - CDP/LLDP
  - Spanning Tree Protocol
  - Switch forwarding tables
  - Router point-to-point subnets
- IPv4 and IPv6 address space management (IPAM)
  - Address space visualization
  - DNS/DHCP config management
  - IP and MAC address tracking

Continued -

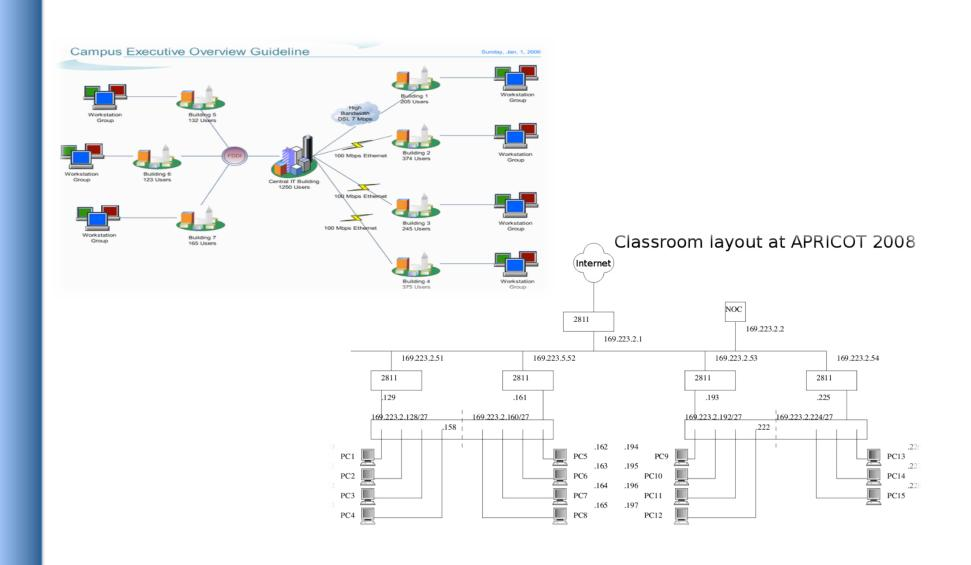
Netdot: {net.} NETWORK DOCUMENTATION TOOL

#### Functionality continued:

- Cable plant (sites, fiber, copper, closets, circuits...)
- Contacts (departments, providers, vendors, etc.)
- Export scripts for various tools (Nagios, Sysmon, RANCID, Cacti, etc)
  - I.E., how we could automate node creation in Cacti!
- Multi-level user access: Admin, Operator, User
- It draws pretty pictures of your network



## **Documentation: Diagrams**



## **Diagramming Software**

#### **Windows Diagramming Software**

- Visio:

http://office.microsoft.com/en-us/visio/FX100487861033.aspx

Ezdraw:

http://www.edrawsoft.com/

#### **Open Source Diagramming Software**

Dia:

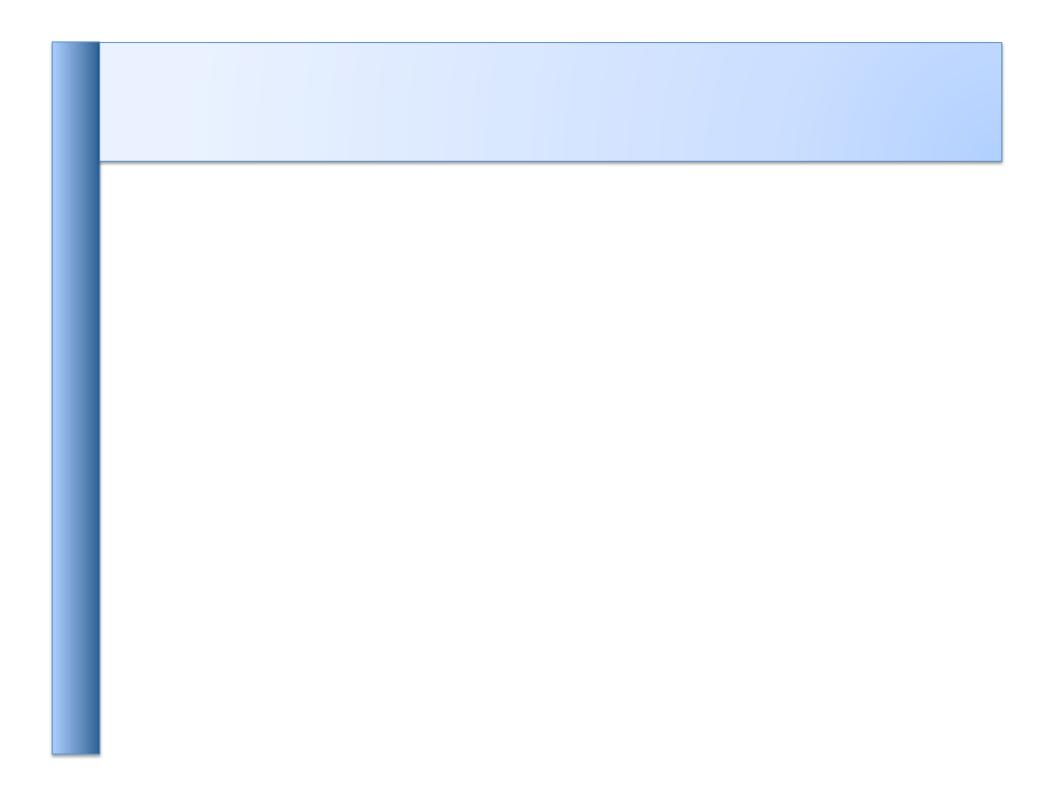
http://live.gnome.org/Dia

Cisco reference icons:

http://www.cisco.com/web/about/ac50/ac47/2.html

Nagios Exchange:

http://www.nagiosexchange.org/



# **Questions?**



#### **Part III: Details**

#### Some details on the core concepts:

- Diagnostic tools
- Monitoring tools
- Performance tools
- Active and passive tools
- SNMP
- Ticket systems
- Configuration and change management

## **Network monitoring systems & tools**

#### Three kinds of tools

- Diagnostic tools used to test connectivity, ascertain that a location is reachable, or a device is up – usually active tools
- 2. **Monitoring tools** tools running in the background ("daemons" or services), which collect events, but can also initiate their own probes (using diagnostic tools), and recording the output, in a scheduled fashion.
- Performance tools tell us how our network is

## **Network monitoring systems & tools**

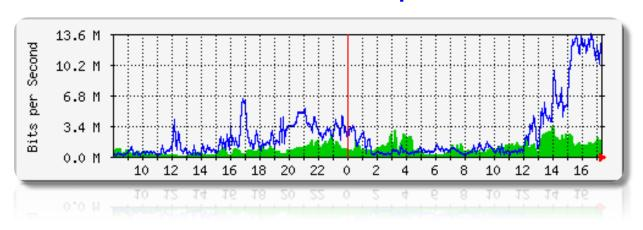
#### 3. Performance Tools

Key is to look at each router interface (probably don't need to look at switch ports).

#### Two common tools:

Netflow/NfSen: http://nfsen.sourceforge.net/

– MRTG: http://oss.oetiker.ch/mrtg/



MRTG = "Multi Router Traffic Grapher"

## **Network monitoring systems & tools**

#### **Active tools**

- Ping test connectivity to a host
- Traceroute show path to a host
- MTR combination of ping + traceroute
- SNMP collectors (polling)

#### Passive tools

- log monitoring, SNMP trap receivers, NetFlow

#### **Automated tools**

- SmokePing record and graph latency to a set of hosts, using ICMP (Ping) or other protocols
- MRTG/RRD record and graph bandwidth usage on a switch port or network link, at regular intervals

#### **Network monitoring systems & tools**

#### **Network & Service Monitoring tools**

- Nagios server and service monitor
  - → Can monitor pretty much anything
  - → HTTP, SMTP, DNS, Disk space, CPU usage, ...
  - → Easy to write new plugins (extensions)
- Basic scripting skills are required to develop simple monitoring jobs – Perl, Shell scripts, php, etc...
- Many good Open Source tools
  - → Zabbix, ZenOSS, Hyperic, OpenNMS ...

## Use them to monitor reachability and latency in your network

Parent-child dependency mechanisms are very useful!

#### **Network monitoring systems & tools**

#### Monitor your critical Network Services

- DNS/Web/Email
- Radius/LDAP/SQL
- SSH to routers

# How will you be notified? Don't forget log collection!

- Every network device (and UNIX and Windows servers as well) can report system events using syslog
- You MUST collect and monitor your logs!
- Not doing so is one of the most common mistakes when doing network monitoring

### Network management protocols

## SNMP – Simple Network Management Protocol

- Industry standard, hundreds of tools exist to exploit it
- Present on any decent network equipment
  - → Network throughput, errors, CPU load, temperature, ...
- UNIX and Windows implement this as well
  - → Disk space, running processes, ...

#### **SSH** and telnet

 It is also possible to use scripting to automate monitoring of hosts and services

#### **SNMP tools**

#### **Net SNMP tool set**

– http://net-snmp.sourceforge.net/

#### Very simple to build simple tools

- One that builds snapshots of which IP is used by which Ethernet address
- Another that builds shapshots of which Ethernet addresses exist on which port on which switch.
- Query remote RAID array for state.
- Query server, switches and routers for temperatures.
- Etc...

### Statistics and accounting tools

#### Traffic accounting and analysis

- What is your network used for, and how much
- Useful for Quality of Service, detecting abuses, and billing (metering)
- Dedicated protocol: NetFlow
- Identify traffic "flows": protocol, source, destination, bytes
- Different tools exist to process the information
  - → Flowtools, flowc
  - → NFSen
  - → Many more: http://www.networkuptime.com/tools/netflow/

## Fault and problem management

#### Is the problem transient?

- Overload, temporary resource shortage

#### Is the problem permanent?

- Equipment failure, link down

#### How do you detect an error?

- Monitoring!
- Customer complaints

#### A ticket system is essential

- Open ticket to track an event (planned or failure)
- Define dispatch/escalation rules
- → Who handles the problem?
- → Who gets it next if no one is available?

## **Ticketing systems**

#### Why are they important?

- Track all events, failures and issues

## Focal point for helpdesk communication Use it to track all communications

Both internal and external

#### **Events originating from the outside:**

customer complaints

#### **Events originating from the inside:**

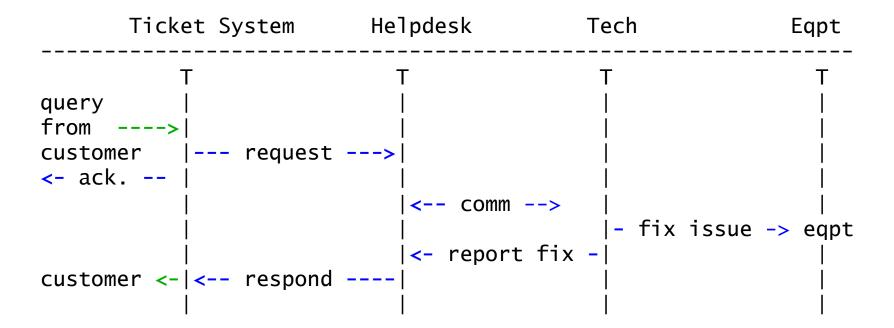
- System outages (direct or indirect)
- Planned maintenances or upgrades Remember to notify your customers!

## **Ticketing systems**

- Use ticket system to follow each case, including internal communication between technicians
- Each case is assigned a case number
- Each case goes through a similar life cycle:
  - New
  - Open
  - \_ ...
  - Resolved
  - Closed

## **Ticketing systems**

#### Workflow:



## Ticketing systems: examples

#### rt (request tracker)

- Heavily used worldwide.
- A classic ticketing system that can be customized to your location.
- Somewhat difficult to install and configure.
- Handles large-scale operations.

#### trac

- A hybrid system that includes a wiki and project management features.
- Ticketing system is not as robust as rt, but works well.
- Often used for "trac"king group projects.

#### redmine

Like trac, but more robust. Harder to install

# Network Intrusion Detection Systems (NIDS)

These are systems that observe all of your network traffic and report when it sees specific kinds of problems, such as:

- hosts that are infected or are acting as spamming sources.

#### A few tools:

- SNORT a commonly used open source tool: http://www.snort.org/
- Prelude Security Information Management System https://dev.prelude-technologies.com/
- Samhain Centralized HIDS http://la-samhna.de/samhain/
- Nessus scan for vulnerabilities:
   http://www.nessus.org/download/

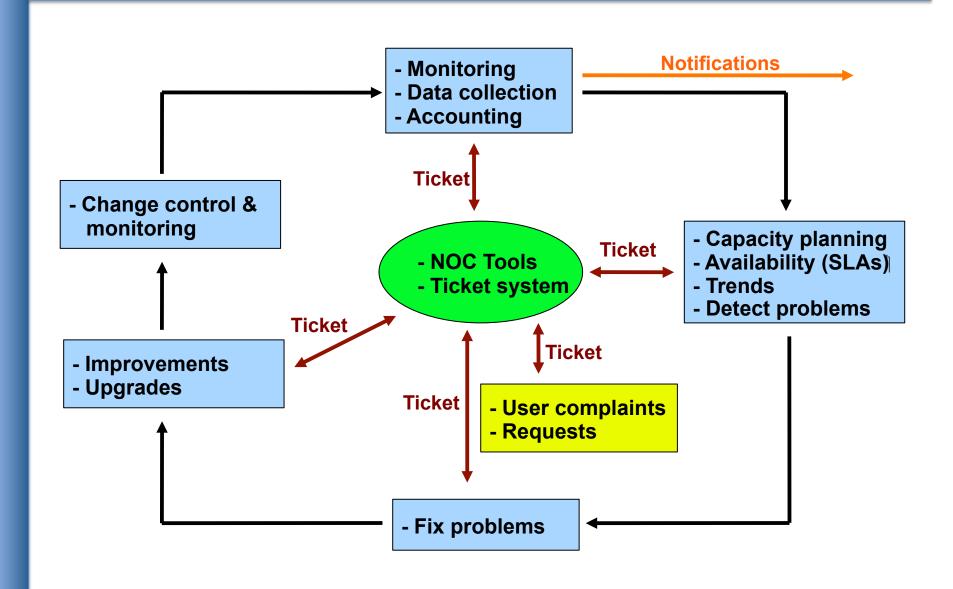
## **Configuration mgmt & monitoring**

- Record changes to equipment configuration using revision control (also for configuration files)
- Inventory management (equipment, IPs, interfaces)
- Use versioning control
  - As simple as: "cp named.conf.20070827-01"
- For plain configuration files:
  - CVS, Subversion (SVN)
  - Mercurial
- For routers:
  - RANCID

## **Configuration mgmt & monitoring**

- Traditionally, used for source code (programs)
- Works well for any text-based configuration files
  - Also for binary files, but less easy to see differences
- For network equipment:
  - RANCID (Automatic Cisco configuration retrieval and archiving, also for other equipment types)
- Built-in to Project Management Software like:
  - Trac
  - Redmine
  - And, many other wiki products. Excellent for documenting your network.

## The big picture revisited



## **Questions**

